

When you drive a Mazda, you never drive alone. The feeling of togetherness, which we call Jinba Ittai, runs deep in Mazda CX-5. Designed with a human-centric approach, superior craftsmanship and innovative Skyactiv Technology that improves responsiveness, heightens driving pleasure and builds an enduring relationship between car and driver. The outstanding exterior and interior design will awaken the driver in you every time you see it. It's the Mazda way.



2021 MAZDA CX-5 PRICING

Skyactiv-G Petrol

	PRICE		P11D VALUE	ESTIMATED 'ON THE ROAD' RETAIL	CO ₂ EMISSIONS (G/KM)*		2020/21 MONTHLY TAX LIABILITY 20%/40%		INSURANCE GROUP
Mazda CX-5 165ps 2WD SE-L	£22,195.83	£4,439.17	£26,635	£27,230	154	33%	£146/£293	I	15E
Mazda CX-5 165ps 2WD SE-L Auto	£23,529.17	£4,705.83	£28,235	£28,830	164	35%	£165/£329	1	15E
Mazda CX-5 165ps 2WD Sport	£24,779.17	£4,955.83	£29,735	£30,330	153	33%	£164/£327	1	16E
Mazda CX-5 165ps 2WD Sport Auto	£26,112.50	£5,222.50	£31,335	£31,930	166	36%	£188/£376	1	16E
Mazda CX-5 165ps 2WD GT Sport	£26,779.17	£5,355.83	£32,135	£32,730	153	33%	£177/£353	1	16E
Mazda CX-5 165ps 2WD GT Sport Auto	£28,112.50	£5,622.50	£33,735	£34,330	166	36%	£202/£405	1	17E
Mazda CX-5 194ps AWD GT Sport Auto	£29,945.83	£5,989.17	£35,935	£36,860	182	37%	£222/£443	J	19E
Special Editions									
Mazda CX-5 165ps 2WD Kuro Edition ¹	£24,195.83	£4,839.17	£29,035	£29,630	152	33%	£160/£319	1	15E
Mazda CX-5 165ps 2WD Kuro Edition Auto ¹	£25,529.17	£5,105.83	£30,635	£31,230	166	36%	£184/£368	I	16E

Skyactiv-D Diesel

	PRICE	VAT	P11D VALUE	ESTIMATED 'ON THE ROAD' RETAIL	CO ₂ EMISSIONS (G/KM)*	BIK TAX (%)^	2020/21 MONTHLY TAX LIABILITY 20%/40%	VED BAND	INSURANCE GROUP
Mazda CX-5 150ps 2WD SE-L									
Mazda CX-5 150ps 2WD SE-L Auto									
Mazda CX-5 150ps 2WD Sport									
Mazda CX-5 150ps 2WD Sport Auto									
Mazda CX-5 184ps 2WD Sport			Please cor	ntact your local	dealer for the	e latest inforr	nation		
Mazda CX-5 184ps 2WD Sport Auto									
Mazda CX-5 184ps AWD Sport Auto									
Mazda CX-5 184ps AWD GT Sport									
Mazda CX-5 184ps AWD GT Sport Auto									

Options

	BASIC PRICE	VAT	RRP
Mica/Metallic/Pearlescent Paint (excluding Soul Red Crystal & Machine Grey Metallic)	£483.33	£96.67	£580
Machine Grey Metallic	£583.33	£116.67	£700
Soul Red Crystal Metallic	£683.33	£136.67	£820
Stone Leather (in lieu of Black Leather) ²	£166.67	£33.33	£200
Safety Pack (Includes: Adaptive LED Headlights, Driver Attention Alert, Rear Smart City Brake Support & 360° View Camera) ³	£666.67	£133.33	£800

¹⁾Includes free of charge metallic paint. ²⁾Only available in combination with safety pack on Petrol Sport models. ³⁾Only available on Sport models excluding 150ps Diesel models.

*Figures shown are for comparability purposes; only compare fuel consumption and CO₂ figures with other cars tested to the same technical procedures. These figures may not reflect real life driving results, which will depend upon a number of factors including the accessories fitted (post-registration), variations in weather, driving styles and vehicle load. All figures quoted are derived from the latest WLTP test cycle.

^VED effective from 1 April 2020 / BIK effective from 6 April 2020

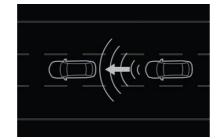
ADVANCED SAFETY TECHNOLOGY



WINDSCREEN-PROJECTED COLOUR ACTIVE DRIVING DISPLAY

The colour Active Driving Display projects essential driver information including speed, turn-by-turn navigation and traffic signs onto the windscreen, closer to the drivers field of vision meaning you can safely focus on the road ahead.

Colour Active Driving Display standard on Sport and GT Sport models only.



MAZDA RADAR CRUISE CONTROL (MRCC)

MRCC is an adaptive cruise control system. To activate, the driver sets a maximum speed (just as with cruise control) and size of the gap to maintain. The radar watches for traffic ahead and once the system senses a vehicle in front, the car will slow down and speed up automatically maintaining the drivers preset distance.

STOP & GO

Automatic models also have the additional feature of 'Stop & Go', meaning the vehicle will automatically accelerate and brake in start / stop traffic with minimal input from the driver.

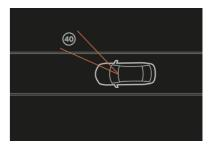
Mazda Radar Cruise Control standard across the range.



BLIND SPOT MONITORING (BSM)

Warns you of a vehicle entering a detection zone situated up to 50 metres behind, by activating a door-mirror mounted warning light on the relevant side of the vehicle. If you then indicate prior to turning in that direction, the warning light flashes and an audible alert sounds. Working at speeds as low as 20mph the system can prevent drivers from moving into the path of a following vehicle.

Blind Spot Monitoring standard across the range.



TRAFFIC SIGN RECOGNITION

Traffic signs and speed limits are displayed on the colour TFT display within the meter set or the projected Active Driving Display. Information is retrieved from both the navigation system and front facing cameras which read road side signs, allowing you to stay informed at all times.

Traffic Sign Recognition standard on Sport and GT Sport models only.

GRADE HIGHLIGHTS

SE-L

STANDARD FEATURES:

- i-stop (idling stop start system)
- 17" Grey Metallic alloy wheels
- Privacy glass (rear and rear side windows only)
- LED headlights with LED daytime running lights
- LED rear signature combination lamps
- LED front fog lights
- Adaptive Front lighting System (AFS)
- Dusk-sensing lights
- Rain-sensing front wipers
- Heated auto power-folding door mirrors
- Coming home / leaving home lights
- Front & rear parking sensors
- Premium Black cloth seat trim
- Driver seat manual slide, recline and height adjustment

- Manual driver lumbar adjustment
- Karakuri 40/20/40 fold flat rear seats
- Auto-dimming rear-view mirror
- Electronic Parking Brake with auto-hold
- Dual-zone climate control air conditioning
- Engine start / stop button
- Integrated Bluetooth®
- Integrated navigation system with 5-years free European map updates
- 10.25" Colour touch-screen with Mazda Connect infotainment
- Multimedia Commander including separate volume dial
- Apple CarPlay[®] & Android Auto[™]
- USB connectivity (2x front and 2x rear inputs)

- Advanced Smart City Brake Support
- Mazda Radar Cruise Control (Automatic Transmission features Stop and Go)
- Blind Spot Monitoring with Rear Cross Traffic Alert (BSM w/ RCTA)
- Intelligent Speed Assist (ISA)
- High Beam Control (HBC)
- Lane-keep Assist System with Lane Departure Warning System
- Hill Hold Assist (HHA)
- Dynamic Stability Control (DSC), Traction Control System (TCS) & Emergency Stop Signalling



Model shown: Mazda CX-5 150ps 2WD SE-L in Deep Crystal Blue Metallic paint.

SPORT

IN ADDITION TO SE-L GRADE, SPORT ADDS:

- 19" Silver alloy wheels
- Reversing camera
- Power liftgate
- Power tilt and slide sunroof (not available on 150ps Diesel models)
- Black leather seat trim
- 8-way power adjustable driver seat with memory
- 6-way power adjustable front passenger seat
- Power driver lumbar adjustment
- Heated front seats (3-stage setting)
- Heated steering wheel
- Windscreen projected colour Active Driving Display (head-up display) with Traffic Sign Recognition
- 7" TFT colour meter set
- Smart keyless entry
- Wiper de-icer
- 10 speaker Premium Bose® surround-sound system



Model shown: Mazda CX-5 150ps 2WD Sport in Polymetal Grey Metallic paint.

GT SPORT

IN ADDITION TO SPORT GRADE, GT SPORT ADDS:

- 19" Bright alloy wheels
- Power tilt and slide sunroof
- Nappa leather seat trim
- Front seat ventilation
- Heated outer rear seats
- Wood trim (upper dashboard and door cards)
- Unique steering wheel stitching
- Steering wheel chrome centre bezel
- Frameless auto dimming rear-view mirror
- Black roof lining
- Safety Pack (Adaptive LED Headlights, Driver Attention Alert, Rear Smart City Brake Support & 360° View Monitor)



Model shown: Mazda CX-5 184ps AWD GT Sport in Soul Red Crystal Metallic paint.

2021 MAZDA CX-5 PAINT AND INTERIOR OPTIONS



ARCTIC WHITE SOLID



SNOWFLAKE WHITE PEARLESCENT*



ETERNAL BLUE MICA*



DEEP CRYSTAL BLUE MICA*



JET BLACK MICA*



MACHINE GREY METALLIC*



POLYMETAL GREY METALLIC*



SOUL RED CRYSTAL METALLIC*

MAZDA CX-5 ALLOY WHEELS



17" Grey Metallic alloy wheels SE-L



19" Silver alloy wheels
Sport



19" Bright alloy wheels
GT Sport


^{*}Mica/Metallic/Pearlescent Paint available at additional cost.



BLACK CLOTH Standard on SE-L grade



BLACK LEATHER
Standard on Sport grade



BROWN NAPPA LEATHER Standard on GT Sport grade



STONE LEATHER
Only available in combination with the Safety Pack on Petrol Sport models at additional cost

2021 MAZDA CX-5 SPECIFICATIONS

Exterior

		SE-L	Sport	GT Sport
Bumpers:	Front body-coloured with black lower mouldings	•	•	•
	Rear body-coloured with black lower mouldings	•	•	•
Door mirrors:	Electrically-adjustable, heated, auto power-folding door mirrors with integrated indicator lights	•	•	•
Chrome exhaust tail pipe:	Single – Diesel models only	•	•	•
	Dual – Petrol models only	•	•	•
Emergency tyre repair kit:		•	•	•
Front fog lights:	LED	•	•	•
Headlights:	LED, with auto headlight levelling	•	•	-
	High Beam Control (HBC)	•	•	-
	Dusk-sensing headlights	•	•	•
	Coming home / leaving home lights	•	•	•
	Adaptive Front lighting System (AFS)	•	•	-
	Adaptive LED headlights	-	O ¹⁾	•
	Signature LED daytime running lights	•	•	•
Metallic/Mica/Pearlescen	t paint:	О	О	Ο
Parking sensors:	Front and Rear (with audible warning)	•	•	•
Parking aids:	Reversing camera	-	•	-
	360° View Monitor (front, rear and side cameras)	-	O ¹⁾	•
Privacy glass:	Rear side and rear windows	•	•	•
Roof headlining:	Light (ceiling and pillars)	•	•	-
	Black (ceiling and pillars)	-	-	•
Shark fin antenna:		•	•	•
Sunroof:	Power tilt and slide	-	• 2)	•
Tyres and wheels:	225 / 65 R17 with 17" Grey Metallic alloy wheels	•	-	-
	225 / 55 R19 with 19" Silver alloy wheels	-	•	-
	225 / 55 R19 with 19" Bright alloy wheels	-	-	•
Tail lights:	Signature LED rear combination lights	•	•	•
Wipers:	Front, rain-sensing wipers	•	•	•
	Rear, with intermittent wipe	•	•	•
	Front Wiper De-icer - Hot wires located along the drivers side A-pillar and the wiper finishing positions	-	•	•

^{• =} Standard equipment; - = Not available; O = Option available at additional cost.

¹⁾ Included within optional Safety Pack, available at additional cost (Not available on 150ps Diesel Models).

²⁾ Not available on 150ps Diesel Sport Models.

Interior

		SE-L	Sport	GT Sport
Colour Active Driving Display:	Windscreen projected (colour head-up display) featuring Traffic Sign Recognition, vehicle speed including warnings, turn-by-turn navigation and Mazda Radar Cruise Control information	-	•	•
Gear knob:	Leather-wrapped	•	•	•
Grab handles:	Front passenger and two rear, with coat hooks	•	•	•
Electronic Parking Brake:	With auto-hold and auto-disengage function	•	•	•
Instrument panel and	Gunmetal	•	-	-
door trim:	Wood grain metal	-	•	-
	Real wood inlay	-	-	•
Interior Mirror:	Auto-dimming rear-view mirror	•	•	-
	Frameless auto-dimming rear-view mirror	-	-	•
Luggage compartment:	With light and power outlet	•	•	•
	Karakuri tonneau cover	•	•	•
Meter set display:	Trip computer	•	•	•
	Colour TFT display with speed, traffic signs and Mazda Radar Cruise Control information	•	-	-
	Colour 7-inch TFT display with speed, traffic signs and Mazda Radar Cruise Control information	-	•	•
Front seats:	Driver's seat, manual slide, recline, height and lumbar adjustment	•	-	-
	Front passenger's seat manual slide, recline and height adjustment	•	-	-
	Driver's seat, power slide, recline, height and lumbar adjustment with memory function linked to smart key	-	•	•
	Front passenger's seat power slide, recline and height adjustment	-	•	•
	Premium black cloth trim	•	-	-
	Black leather seats, front heated with 3-stage setting	-	•	-
	Stone leather seats, front heated with 3-stage setting	-	O ¹⁾	-
	Brown Nappa Leather seats, front heated with 3-stage setting		-	•
	Seat ventilation, driver and front passenger	-	-	•
Rear seats:	Three height-adjustable head restraints	•	•	•
	40:20:40 Karakuri fold-flat seat system	•	•	•
	Folding centre armrest equipped with USB input	•	•	•
	Manual recline adjustment	•	•	•
	Heated outer rear seats with 3-stage setting	-	-	•
Steering wheel:	Leather-wrapped	•	•	-
	Leather-wrapped with unique steering wheel stitching and chrome centre bezel	-	-	•
	Tilt and height adjustment	•	•	•
	Heated		•	•
Storage spaces:	Door pockets (driver, front passenger)	•	•	•
	Front centre storage with two cup holders	•	•	•
	Glovebox with interior illumination	•	•	•
	Seatback pocket (front driver & passenger)	•	•	•
	Roof mounted sunglasses holder	•	•	•

^{• =} Standard equipment; - = Not available; O = Option available at additional cost.

¹⁾ Available as an option in combination with Safety Pack (Not available on Diesel Models).

Infotainment

		SE-L	Sport	GT Sport
Apple CarPlay® and Andro	oid Auto™	•	•	•
Integrated Bluetooth®:	Allows hands-free calling and easy access to phone contacts via touch-screen or commander	•	•	•
	Audio transfer from Bluetooth® devices ¹⁾	•	•	•
Mazda Multimedia	AM / FM / DAB radio with 6 speakers	•	-	-
System:	$ AM \ / \ DAB \ radio \ featuring \ 10 \ Bose \ speakers, Bose \ Centerpoint \ 2 \ signal \ processing \ and \ AudioPilot \ 2 \ noise \ compensation \ technology $	-	•	•
	10.25" Colour display	•	•	•
	Steering wheel-mounted audio and Bluetooth® controls	•	•	•
	Auxiliary (AUX) and 2 USB inputs	•	•	•
Mazda Navigation System:	European mapping with alternative route calculations, point of interest search and 5-years free map updates	•	•	•
Multimedia Commander:	Located between the driver and front passenger, the Multimedia Commander allows easy control of the advanced connectivity and infotainment system, with information displayed on the 10.25" colour screen, includes a separate volume control dial	•	•	•
Mazda Connected Services:	View vehicle status and location via the MyMazda app, remotely lock the doors, send navigation destinations to the vehicle and access a variety of vehicle information.	•	•	•

^{• =} Standard equipment; - = Not available; O = Option available at additional cost.

Comfort and Convenience

		SE-L	Sport	GT Sport
Dual zone climate-control	led conditioning with rear air vents:	•	•	•
Electric windows:	Front and rear, with one-touch auto down / up	•	•	•
Engine start / stop button		•	•	•
i-stop system		•	•	•
Interior Lighting:	LED lighting	•	•	•
Remote central locking wit	h deadlocking and automatic door lock when driving	•	•	•
Smart keyless entry:	Allows opening and locking of the vehicle without removing the key from your pocket or bag	-	•	•
Adaptive Cruise Control:	Mazda Radar Cruise Control (MRCC)	•	•	•
	Mazda Radar Cruise Control (MRCC) featuring Stop & Go function (Automatic Transmission only)	•	•	•
Sun visors:	Driver's and front passenger's with covered vanity mirror and driver's ticket holder	•	•	•

^{• =} Standard equipment; - = Not available.

¹⁾ Please refer to www.mazdahandsfree.co.uk for the latest information regarding compatibility and functionality of mobile devices.

Safety and Security

		SE-L	Sport	GT Sport
Advanced Smart City E	Brake Support (SCBS)	•	•	•
Airbags:	Dual front airbags	•	•	•
	Front side airbags		•	•
	Front and rear curtain airbags	•	•	•
	Front passenger airbag cut-off switch	•	•	•
Anti-lock braking syste	em (ABS)	•	•	•
Blind Spot Monitoring	(BSM) with Rear Cross Traffic Alert (RCTA)	•	•	•
Driver Attention Alert	(DAA)	-	O ¹⁾	•
Dynamic Stability Con	trol (DSC)	•	•	•
Electronic Brake-force	Distribution (EBD)	•	•	•
Emergency Stop Signal	lling system (ESS)	•	•	•
Hill Hold Assist		•	•	•
SOFIX child seat anch	orage; attached to outer rear seats	•	•	•
ane-keep Assist Syste	m (LAS) with Lane Departure Warning System (LDWS)	•	•	•
Rear Smart City Brake	Support (SCBS-R)	-	O ¹⁾	•
Seatbelt reminder audible warning:	Driver, passenger and rear seats	•	•	•
Seatbelts:	Front, 3-point (ELR) x 2 with pre-tensioners	•	•	•
	Rear, 3-point (ELR)	•	•	•
Secondary Collision Re	eduction (SCR)	•	•	•
hatcham Accredited a	alarm and immobiliser	•	•	•
raction Control System	m (TCS)	•	•	•
yre Pressure Monitori	ng System (TPMS)	•	•	•

^{• =} Standard equipment; - = Not available; O = Option available at additional cost.

¹⁾Included within optional Safety Pack at additional cost (Not available on 150ps Diesel Models).

2021 MAZDA CX-5 TECHNICAL INFORMATION

Dimensions

Overall length / width / height (mm)		$4550 \ / \ 1840^{1)} \ / \ 1675 \ (1680)^{2)}$			
Wheelbase (mm)		2700			
Ground clearance between the axles – unladen (mm)		192 (200)²)			
Front track / Rear track (mr	m)	1595 / 1595			
Front headroom / legroom	/ shoulder room (mm)	1007 (999) ³⁾ / 1041 / 1451			
Rear headroom / legroom	/ shoulder room (mm)	991 / 1007 / 1391			
Cargo volume,	5-seat mode (to belt line)	506 (494) ⁵⁾			
acc. to VDA (I) ⁴⁾ :	2-seat mode	1620 (1608) ⁵⁾			

¹⁾ Vehicle width excludes mirrors





Model availability

	2.0 Skyactiv-G	2.0 Skyactiv-G	2.5 Skyactiv-G	2.2 Skyactiv-D	2.2 Skyactiv-D	2.2 Skyactiv-D	2.2 Skyactiv-D	2.2 Skyactiv-D	2.2 Skyactiv-D
	Petrol 2WD	Petrol 2WD	Petrol AWD	Diesel 2WD	Diesel 2WD	Diesel 2WD	Diesel 2WD	Diesel AWD	Diesel AWD
	165ps Manual	165ps Automatic	194ps Automatic	150ps Manual	150ps Automatic	184ps Manual	184ps Automatic	184ps Manual	184ps Automatic
SE-L	•	•	-	•	•	-	-	-	-
Sport	•	•	-	•	•	•	•	-	•
GT Sport	•	•	•	-	-	-	-	•	•

 $^{^{\}rm 2)}$ Figures in brackets are for Sport and GT Sport models with 19" Alloy Wheels

³⁾ Figures in brackets are for Sport and GT Sport models fitted with power tilt and slide sunroof

⁴⁾ Cargo volume figure includes under-floor storage

⁵⁾ Figures in brackets are for Diesel models fitted with a separate AdBlue® tank

		2.0 Skyactiv-G	2.0 Skyactiv-G	2.5 SKYACTIV-G	
		Petrol 2WD	Petrol 2WD	Petrol AWD	
		165ps Manual	165ps Automatic	194ps Automatic	
ENGINE					
Displacement (cc)		1998	1998	2488	
Bore x Stroke (mm)		83.5 x 91.2	83.5 x 91.2	89.0 x 100	
Valves per cylinder		4	4	4	
Compression ratio		13:1	13:1	13:1	
Gear shift indicator		•	•	•	
-stop system		•	•	•	
Cylinder deactivation		•	-	•	
i-ELOOP		-	-	•	
Maximum power outp	ut (ps (KW) / rpm)	165 (121) / 6000	165 (121) / 6000	194 (143) / 6000	
Max. torque (Nm / rpr	m)	213 / 4000	213 / 4000	258 / 4000	
Acceleration (0-62 mp	h in seconds)	10.3	9.8	9.2	
Top Speed (mph)		125	119	121	
CO ₂ emissions ¹⁾ (g/km)	154-152	166-164	182	
Fuel consumption ¹⁾	Low	34.4 (8.2)	30.4 (9.3) - 31.4 (9.0)	27.4 (10.3)	
mpg (I/ 100km)	Medium	44.1 (6.4)	40.9 (6.9)	36.7 (7.7)	
npg (I/100km)	High	47.9 (5.9) - 48.7 (5.8)	44.8 (6.3)	40.9 (6.9)	
	Extra High	38.7 (7.3) - 39.2 (7.2)	36.2 (7.8)	33.6 (8.4)	
	Combined	41.5 (6.8) - 42.2 (6.7)	38.2 (7.4) - 38.7 (7.3)	35.3 (8.0)	
EC emission level		Euro Stage6d	Euro Stage6d	Euro Stage6d	
Recommended fuel		Unleaded 95 RON	Unleaded 95 RON	Unleaded 95 RON	
Fuel tank capacity (litre	s)	56	56	58	
WEIGHTS					
Maximum kerb weight ange	(kg) incl. driver (75kg)	1552 - 1604	1573 - 1628	1719	
Permitted gross vehicle	Total	2020	2035	2140	
weight (kg)	Front/rear	1015 / 1005	1040 / 995	1100 / 1040	
Towing limit (kg) ²⁾ :	Braked	1800	2000	2000	
Maximum roof load (kչ	g)	Roof Rail:75kg	Roof Rail:75kg	Roof Rail:75kg	
		Roof Carrier:50kg	Roof Carrier:50kg	Roof Carrier:50kg	

• = Standard equipment, - = Not available.

²⁾ Towing capacity is based on a 12% gradient and tested in accordance with 92/21/EEC as amended by 95/48/EC

¹⁾ Figures shown are for comparability purposes; only compare fuel consumption and CO₂ figures with other cars tested to the same technical procedures. These figures may not reflect real life driving results, which will depend upon a number of factors including the accessories fitted (post-registration), variations in weather, driving styles and vehicle load. All figures quoted are derived from the latest WLTP test cycle.


		2.2 Skyactiv-D	2.2 Skyactiv-D	2.2 Skyactiv-D	2.2 Skyactiv-D	2.2 Skyactiv-D	2.2 Skyactiv-D		
		Diesel 2WD	Diesel 2WD	Diesel 2WD	Diesel 2WD	Diesel AWD	Diesel AWD		
		150ps Manual	150ps Automatic	184ps Manual	184ps Automatic	184ps Manual	184ps Automatic		
ENGINE									
Displacement (cc)		2191	2191	2191	2191	2191	2191		
Bore x Stroke (mm)		86.0 x 94.3	86.0 x 94.3	86.0 x 94.3	86.0 x 94.3	86.0 x 94.3	86.0 x 94.3		
Valves per cylinder		4	4	4	4	4	4		
Compression ratio		14.4:1	14.4:1	14.4:1	14.4:1	14.4:1	14.4:1		
Gear shift indicator		•	•	•	•	•	•		
i-stop system		•	•	•	•	•	•		
Cylinder deactivation		-	-	-	-	-	-		
PERFORMANCE									
Maximum power outpu	t (ps (KW) / rpm)	150 (110) / 4500	150 (110) / 4500	184 (135) / 4000	184 (135) / 4000	184 (135) / 4000	184 (135) / 4000		
Max. torque (Nm / rpm)	380 / 1800-2600	380 / 1800-2600	445 / 2000	445 / 2000	445 / 2000	445 / 2000		
Acceleration (0-62 mph	in seconds)	9.9	10.7	9.2	9.3	9.3	9.6		
Top Speed (mph)		127	124	129	129	129	129		
CO ₂ emissions ¹⁾ (g/km)									
Fuel consumption ¹⁾	Low								
mpg (I/100km)	Medium	Please contact your local dealer for the latest information							
	High		ricase	contact your local act	ner for the latest infor	nation			
	Extra High								
	Combined								
EC emission level				Euro S	tage6d				
Recommended fuel				Die	esel				
Fuel tank capacity (litres)	56	56	56	56	58	58		
WEIGHTS									
Maximum kerb weight (range	kg) incl. driver (75kg)		Please	contact your local dea	ler for the latest inform	nation			
Permitted gross vehicle	Total	2130	2143	2130	2143	2220	2235		
weight (kg)	Front/rear	1120 / 1010	1132 / 1011	1120 / 1010	1133 / 1010	1155 / 1065	1170 / 1065		
Towing limit (kg) ²⁾ :	Braked	2000	2000	2000	2000	2000	2100		
Maximum roof load (kg)	Roof Rail:75kg	Roof Rail:75kg	Roof Rail:75kg	Roof Rail:75kg	Roof Rail:75kg	Roof Rail:75kg		
		Roof Carrier:50kg	Roof Carrier:50kg	Roof Carrier: 50kg	Roof Carrier: 50kg	Roof Carrier: 50kg	Roof Carrier:50kg		

^{• =} Standard equipment, - = Not available.

¹⁾ Figures shown are for comparability purposes; only compare fuel consumption and CO₂ figures with other cars tested to the same technical procedures. These figures may not reflect real life driving results, which will depend upon a number of factors including the accessories fitted (post-registration), variations in weather, driving styles and vehicle load. All figures quoted are derived from the latest WLTP test cycle.

 $^{^{2)}}$ Towing capacity is based on a 12% gradient and tested in accordance with 92/21/EEC as amended by 95/48/EC







PETROL EMISSIONS

CO₂ g/km: 182 - 152

WLTP Combined mpg (I/100km): 35.3 (8.0) - 42.2 (6.7)

Figures shown are for comparability purposes; only compare fuel consumption and CO₂ figures with other cars tested to the same technical procedures. These figures may not reflect real life driving results, which will depend upon a number of factors including the accessories fitted (post-registration), variations in weather, driving styles and vehicle load. All figures quoted are derived from the latest WLTP test cycle.

MAZDA SERVICES

MAZDA SERVICE PLANS

MODEL	ENGINE	PRICE
Mazda CX-5	Skyactiv-G	£679.00
Mazda CX-5	Skyactiv-D	£779.00

Take the hassle out of servicing your car by opting for a Mazda Service Plan from your Mazda dealer. For a one off payment or manageable monthly sum, your annual Mazda servicing can be covered for up to 3 years.

Contact your Mazda dealer for more information on the options available. At participating dealers only.

The maximum service interval for your Mazda is 12,500 miles or 12 months whichever occurs first, however, the servicing intervals may reduce based on the style of driving and the conditions under which your vehicle is operated.



Mazda Service Plans cover parts, labour & fluids at the prevailing VAT rate for the first three scheduled services. You have the choice of paying for your Mazda Service Plan with a one-off payment, or by monthly Direct Debit payments over the duration of the Plan. Please contact your Mazda Authorised Dealer for more information. The servicing for Mazda Service Plans can only be carried out at a Mazda Authorised Dealer. At participating Dealers only and plan must be activated prior to the vehicle's first service.

VED BANDS

VED BAND*	CO ₂ EMISSIONS FIGURE (G/KM)	FIRST-YEAR RATE‡	STANDARD RATE
A	0	£0	£0
В	1-50	£10	£150
С	51-75	£25	£150
D	76-90	£110	£150
E	91-100	£135	£150
F	101-110	£155	£150
G	111-130	£175	£150
Н	131-150	£215	£150
1	151-170	£540	£150
J	171-190	£870	£150
K	191-225	£1,305	£150
L	226-255	£1,850	£150
M	Over 255	£2,175	£150

*Vehicle Excise Duty (VED) bands effective 1 April 2020.

*Vehicles with a list price >£40k will be subject to a premium of £325 over the Standard Rate for 5 years. This does not apply to zero-emission vehicles.

[‡]First-year rate is paid when first registering a vehicle and is for the first 12 months Vehicle Excise Duty. After the first 12 months, the standard rate applicable at that time is payable.

MAZDA FINANCIAL SERVICES

Mazda Financial Services offers a variety of finance and insurance products to suit the needs of both private and business customers. With our wide range of plans and services, no-one is more committed to delivering complete motoring confidence and total peace of mind than Mazda and Mazda Financial Services.

MAZDA INSURANCE

When you buy your new Mazda from a Mazda franchised dealer, we'll give you free comprehensive Driveaway Insurance so you can get on the road there and then. Upgrade to our annual cover and benefit from our Mazda Accident Repair Promise all year round. In the event of an accident, unlike most other insurers, we guarantee to repair your Mazda at a Mazda Approved Bodyshop using only Mazda Genuine Parts. This helps to protect your Mazda's safety rating, resale value and manufacturer warranty. Plus, you'll also get windscreen damage cover, EU cover and a complimentary courtesy car. We'll even pay your cancellation fee if you're insured elsewhere*. Eligibility criteria, terms and conditions apply.

Ask your dealer or call Mazda Insurance on 0330 102 7995.

Get a quote online at www.mazdacarinsurance.co.uk

Mazda Insurance is arranged and administered by Verex Insurance Services

Ltd which arranges policies from a panel of insurers. *Offer not available online. Offer conditions apply.

MAZDA EXCESS RETURN VOUCHER

When you apply for Free Driveaway Insurance for your new Mazda, you'll also receive a free 1-year Excess Return voucher which pays back up to £250 of your insurance excess cost, regardless of who you're insured with, if you use our Call Mazda First service. If you have a Mazda Excess Return voucher and need to make an insurance claim, simply Call Mazda First before your insurer on 0800 015 0367.

FREE MAZDA ACCIDENT AFTERCARE

In the event of an accident, Call Mazda First 0800 015 0367 before your insurer for free 24-hour Accident AfterCare and to redeem your £250 Excess Return youcher.

Our dedicated case handlers will liaise with your insurer and arrange Mazda Genuine Parts and repairs at a Mazda Approved Bodyshop, keeping your Mazda 100% Mazda and maintaining your Mazda warranties. We'll also provide accident recovery if your Mazda isn't driveable and a free courtesy car during the repair. Terms and conditions apply.

Save 0800 015 0367 to your mobile phone.

TAX FREE - DIPLOMATIC AND MILITARY SALES

For further information contact your Mazda dealer or contact Mazda on 03457 48 48 48.

MOTABILITY

For all Motability enquiries please contact your Mazda dealer or contact Mazda on 03457 48 48 48.

This price list, dated 1 January 2021, supersedes all previous price lists. It includes changes to Vehicle Excise Duty as confirmed in the October 2018 budget affecting estimated 'On the Road' prices. Final prices shown are estimated 'On the Road' prices and are inclusive of number plates, 12 months' Vehicle Excise Duty and first registration fee. Certain models may be subject to changes in CO₂ emission levels and Vehicle Excise Duty Bands. Images may not be to UK specification. Finance subject to status. Terms and conditions apply. Applicants must be 18 or over. Guarantee may be required. Mazda Financial Services, RH1 1SR.

DRIVE TOGETHER

Mazda Motors UK Limited reserves the right to introduce changes in specification and equipment due to its ongoing product development. Prices are subject to change without prior notice.

Bose, Centerpoint, AudioPilot, Apple CarPlay® and Android Auto™ are registered trademarks in the U.S. and other countries. Used with permission. The Bluetooth® word mark and logos are owned by the Bluetooth SIG, Inc. and any use of such marks by Mazda Motor Corporation is under license.

Other trademarks and trade names are those of their respective owners.

www.mazda.co.uk Mazda Mazda Helpline: 03457 48 48 48

Effective from 1 January 2021 Part number: 810079598